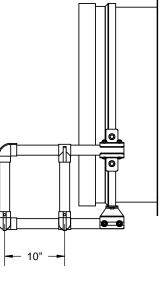
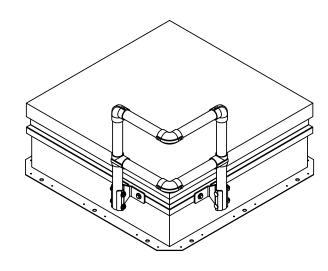


• • •

• • •



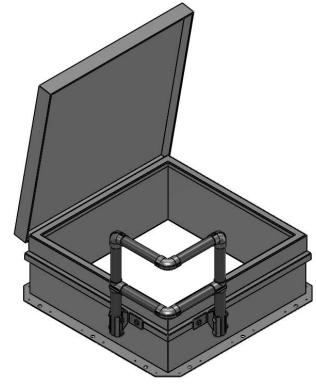


SPECIFICATIONS

- (T) RAILS, POSTS: GALVANIZED PIPE 1 1/4" I.D. SCH 40 ASTM A53 SEAMED STEEL
- ② COUNTERFLASH MOUNTING BRACKETS: 3/16" ZINC PLATED STEEL FASTENED TO STEEL BACKING PLATE
- S BOLTS: HEX HEAD BOLTS 3/8"-16 x 3/4" GRADE 5 ZINC PLATED
- (4) RAILING FITTINGS AND PLUGS: MANUFACTURER'S STANDARD CAST WITH SET SCREW HOLD
- 5. NOT FOR USE ON ROOF HATCHES WITHOUT COUNTERFLASHING. CORNER GRABS SIZE AND TOP RAIL LOCATION BASED ON STANDARD ROOF HATCHES.

| PROJECT: | | | | | | | |
|---|------|----------|------|--|---|----------|------|
| ARCHITECT: | | | | | | | |
| CONTRACTOR: | | | | | | | |
| QTY: | | | | | | | |
| PART#: | | | | SGBG | | | |
| ▶ ¶ nystrom | | | | TITLE: Safety Grab Bar For Roof Hatch Steel, Galvanized | | | |
| 9300 73rd Avenue North Minneapolis, MN 55428 | | | | | | | |
| | NAME | DATE | SIZE | DWG. NO. | | | REV |
| DRAWN | MDS | 06/18/12 | Α | SGBG | | | Α |
| RELEASED | PGE | 06/12/13 | WE | IGHT: 20.57lbs | S | HEET 1 (| OF 2 |

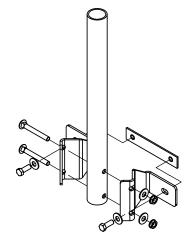
PROPRIETARY AND CONFIDENTIAL: THE INFORMATION CONTAINED IN THIS DRAWING IS THE SOLE PROPERTY OF NYSTROM. ANY REPRODUCTION IN PART OR AS A WHOLE WITHOUT THE WRITTEN PERMISSION OF NYSTROM IS PROHIBITED.



В

(ROOF HATCH SHOWN FOR ILLUSTRATIVE PURPOSES ONLY)

| | 510 |
|--------|------|
| 10 510 | 10 |
| | 515) |
| 10 10 | 580 |
| | |



INSTALLATION NOTES:

В

- 1. TO DRILL HOLES IN COUNTERFLASHING TO MOUNT CORNER GRAB, TEMPORARILY ASSEMBLE THE CORNER BRAB BRACKETS AND MARK MOUNTING HOLES ON EACH CORNER. DRILL1/2" DIAMETER HOLES THROUGH COUNTERFLASHING OF CURB.
- 2. REFERENCE MANUFACTURING INSTALLATION INSTRUCTIONS FOR FURTHER DETAILS.

PROPRIETARY AND CONFIDENTIAL: THE INFORMATION CONTAINED IN THIS DRAWING IS THE SOLE PROPERTY OF NYSTROM. ANY REPRODUCTION IN PART OR AS A WHOLE WITHOUT THE WRITTEN PERMISSION OF NYSTROM IS PROHIBITED.

| 9300 73rd Avenue North Minneapolis, MN 55428 | | | | TITLE: Safety Grab Bar For Roof Hatch Steel, Galvanized | | | |
|---|------|----------|------|--|------|-----------|------|
| | NAME | DATE | SIZE | DWG. NO. | | | REV |
| DRAWN | MDS | 06/18/12 | Α | | SGBG | | Α |
| RELEASED | PGE | 06/12/13 | WE | IGHT: 20.57lbs | | SHEET 2 (| OF 2 |

2

1