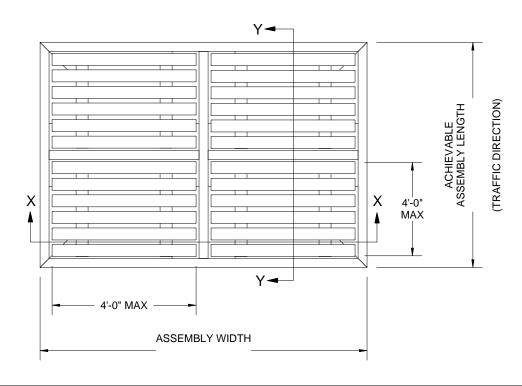
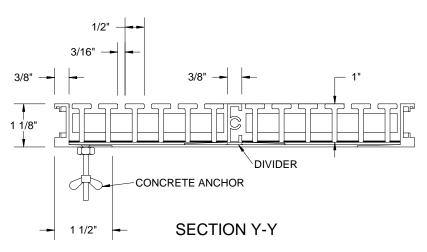
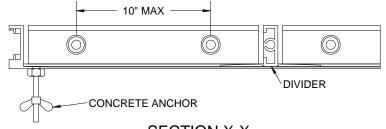


\_\_\_\_\_ WIDTH X \_\_\_\_\_ LENGTH







## **SECTION X-X**

## NOTES:

В

- MAXIMUM GRATE SECTION SIZE NOT TO EXCEED 48" X 48"
  GRATE MUST BE INSTALLED IN A LEVEL BED RECESS
- RAILS ARE 6061-T6 ALUMINUM ALLOY; FRAMES ARE 6063-T6 ALUMINUM ALLOY
- TREAD RAILS MUST RUN PERPENDICULAR TO TRAFFIC DIRECTION
- DESIGN CLEARANCE BETWEEN GRATE AND FRAME IS 1/8"
- ACTUAL ACHIEVEABLE GRATE LENGTH IS DEPENDANT ON BOTH NUMBER AND SIZE OF SECTIONS
  TO SECTION AND SECURITY OF SECTIONS.
- SITE OPENING LENGTH MUST BE ADJUSTED TO GRATE AND FRAME ACHIEVABLE LENGTH
- ADDITIONAL INFORMATION CAN BE FOUND IN THE PRODUCT SPECIFICATION AND IS CONSIDERED PART OF THIS TRANSMITTAL

PROJECT: ARCHITECT: CONTRACTOR: RAIL: GL10 FRAME: FL10LBC TITLE: AlumaGRIL Grate Level Bed Cast In Frame 9300 73rd Avenue North Minneapolis, MN 55428 NAME DATE SIZE DWG. NO. REV Nystrom EFS GL10\_-LBC ShpDr Α Α DRAWN 01/12/18

SHEET 1 OF 1

PROPRIETARY AND CONFIDENTIAL: THE INFORMATION CONTAINED IN THIS DRAWING IS THE SOLE PROPERTY OF NYSTROM. ANY REPRODUCTION IN PART OR AS A WHOLE WITHOUT THE WRITTEN PERMISSION OF NYSTROM IS PROHIBITED.

2

1

01/12/18

WEIGHT:

RELEASED

DT